

Signia Growth Fund Fund Factsheet (USD)

As at 31st March 2024

Overview

INVESTMENT OBJECTIVE

The aim of the Fund is to increase the value of your investment in excess of 7% a year, net of fees, over any 5 year period, however, there is no certainty this will be achieved. This is through a combination of capital growth, which is profit on investments held and income, which is money paid out of investments such as dividends from shares and interest from bonds.

SUITABILITY

Investments are suitable for retail investors whose investment requirements are aligned with the objectives, policies and risk profile of the Fund.

ASSET ALLOCATION PROFILE

The Fund is actively managed, meaning Signia Invest (the "Investment Manager") decides which investments to buy and sell, and when. The Fund will have exposure to a broad range of asset classes and investments across different industries and geographical regions, however not all asset classes may be held at all times. This will include:

- Between 5% and 50% in bonds and cash.
- \bullet Between 40% and 85% in shares of companies.
- Up to 20% in alternative assets; such as, regulated funds
 employing a hedge fund type strategy and structured products, which
 are securities whose returns are linked to underlying assets or markets
 (such as shares, bonds, currencies, commodities or interest rates).
 currencies, commodities or interest rates).

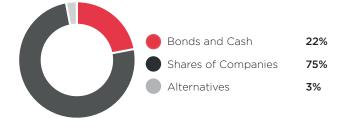
Fund Information

Target Total Return	7% +		
Accumulation:	GB00BNG2HX24		
ISIN			
Available share classes	Acc		
OCF	1.45%		
Initial charge	0.00%		
ISA/SIPP Eligible	YES		
Legal structure	OEIC		
Inception Date	July 2021		

Portfolio Composition

ASSET ALLOCATION RANGES (%)				
Bonds and Cash	5 - 50%			
Shares of Companies	40 - 85%			
Alternatives	0 - 20%			
CURRENCY ALLOCATION RANGES				
USD	50 - 100%			
Other	0 - 50%			

TYPICAL ASSET ALLOCATION





Top 10 Holdings (%)

As at 28th March 2024

Sector	Security Name	Currency	Weightings
Equities	T. Rowe Price Global Focused Growth Equity Q GBP Acc	GBP	8.64%
Equities	Dodge & Cox WW US Stock A USD Acc	USD	7.08%
Equities	Invesco S&P 500 ETF USD Acc	USD	6.93%
Equities	Nomura Japan Strategic Value Fund R GBP Hedged	GBP	6.47%
Investment Grade Corporates	Invesco Global IG Corp Bond Fund GBP Hedged Inc	GBP	6.36%
Equities	Heptagon Yacktman US Equity C USD Acc	USD	6.22%
Equities	Ardtur European Focus I EUR Acc	EUR	5.90%
Equities	db x-trackers S&P 500 ETF 1C USD Acc	USD	5.32%
Equities	Fidelity Asia Pacific Opportunities W GBP Acc	GBP	4.87%
Investment Grade Corporates	Robeco Global Credits Fund GBP Hedged Acc	GBP	4.83%
Total			62.62%

Fund Performance Summary:

This is a new fund (Inception - July 2021) however, Signia Invest has been running the strategy since 2011. See the funds simulated historic performance below.

3.44% YTD Performance: Month 5Y Rolling Since 5.92% 5.22% 135.81% Annualised Inception: Peformance:

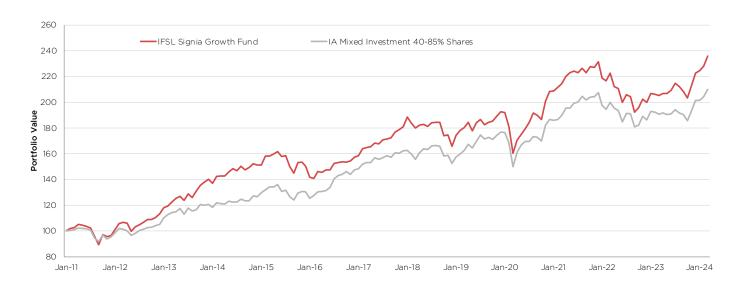
Portfolio Statistics: Signia Growth Performance Indicators since Inception - January 2011

Annualised Return Annualised Volatility Sharpe Ratio 0.58 6.73% 10.02%

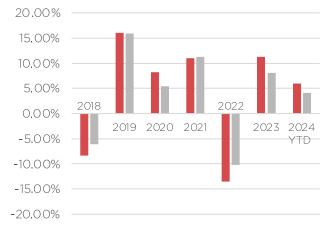
- Volatility A statistical measure of the variation of returns for a given asset, index or portfolio over a specified time period.
 Sharpe Ratio This measures the performance of an investment compared to a risk-free asset after adjusting for its risk.



HISTORICAL PERFORMANCE



IA MIXED INVESTMENT 40 - 85% SHARES



■ IFSL Signia Growth Fund Return

■ IA Mixed Investment 40-85% Shares

ANNUAL RETURNS %

	2018	2019	2020	2021	2022	2023	2024 YTD
IFSL Signia Growth Fund Return	-8.35%	16.04%	8.21%	11.04%	-13.53%	11.30%	5.92%
IA Mixed Investment 40-85% Shares	-6.07%	15.94%	5.50%	11.22%	-10.18%	8.10%	4.12%

Source: Bloomberg, Arbion Limited. Data as of 31.03.2024

Fund performance prior to December 2020 is simulated performance based on the Funds actual holdings and weightings set by the prospectus's strategic asset allocation. Past and simulated performance is not a liable indicator of future performance. Indices are unmanaded and exclude fees.

Simulated historical performance is shown using GBP track record.

Some Key Members of Signia Invest's Investment Team



ROBERT LEE, CO-PM

CO-HEAD OF MULTI-ASSET INVESTMENTS, HEAD OF RATES



AMMALAN ANNALINGAM CO-PM

CO-HEAD OF MULTI-ASSET INVESTMENTS

Robert has been managing the wealth of private clients since 2006 as a portfolio manager and fixed income specialist. He is jointly responsible for the multi-asset investment team, global fixed income strategies, and Signia's retail funds business. Previously, he worked for Lehman Brothers on the European Capital Markets team, and then Coutts & Co where he was a member of the fixed income and foreign exchange selection committees, responsible for managing the advisory and discretionary portfolios for private clients and institutions. Robert is a Chartered Financial Analyst and a member of the Chartered Institute for Securities & Investment

Ammalan has over 20 years of experience and is jointly responsible for investment oversight of all mandates managed by the multi-asset team. Additionally, he is responsible for contributing towards the team's macroeconomic views and multi-asset portfolio positioning and construction. Previously he has worked for London Diversified Fund Management, a global macro hedge fund, ECM, a fixed income asset manager and Credit Suisse First Boston. He began his career at Ernst & Young in the International Capital Markets Group where he qualified as an accountant. He also sits on the Derivatives exam panel of the CISI.



CONTACT USSignia Invest

One Connaught Place, London, W2 2ET www.signiainvest.com info@signiainvest.com

To understand whether this fund is suitable to you, please seek further investment advice. A Key Investor Information Document and an English language prospectus for the IFSL Signia Funds are available free of charge via the Signia Invest website www.signiainvest.com or at www.ifslfunds.com. Investors should consult these documents before purchasing shares in the fund.

The information in this document is for general purposes only and should not be construed as any type of solicitation, offer, or recommendation of any investment, engage in any transaction or make use of the services of Signia Invest. The performance shown above (net of management fees) .

Performance is simulated performance based on the funds actual holdings and weighting by the prospectus's strategic asset allocation. Information in relation to past performance is not an indication of future performance. Any targeted returns set out in this document are provided as an indicator and are not intended to be viewed as a representation of likely performance returns. There can be no guarantee that targeted returns will be realised and there is no guarantee as to the quality of the investment or a representation as to the adequacy of the methodology for estimating returns. The information and opinions enclosed are subject to change without notice.

No responsibility is accepted to any person for the consequences of any person placing reliance on the content of this document for any purpose. No action has been taken to permit the distribution of this document in any jurisdiction where any such action is required. Such distribution may be restricted in certain jurisdictions and accordingly, this document does not constitute, and may not be used for the purposes of, an offer or solicitation to any person in any jurisdiction were such offer or solicitation is unlawful.

IFSL are the ACD for the fund, Investment Fund Services Limited is authorised and regulated by the Financial Conduct Authority (Reference No.464193) (www.fca.org.uk).

It is registered in England and Wales (Company Registration No. 06110770). Registered office: Marlborough House, 59 Chorley New Road, Bolton, BL1 4QP.

Signia Invest is a trading name of Arbion Limited.

This document has been approved and issued by Arbion Limited, Authorised and regulated by the Financial Conduct Authority FCA Registration No 513138. Registered in England and Wales No 7044573. Registered office One Connaught Place, London, W2 2ET